

2011 ANNUAL TRAVEL PROFILE

Philadelphia & The Countryside Region

Research Methodology



The research for this report was conducted by Longwoods International.

The results consist of:

- Estimates of the domestic volume of overnight travel on a nationwide level.
- Estimates of the volume of overnight and day travel to Pennsylvania and its tourism regions.
- Characteristics and profile of overnight and day trips to the state and the individual tourism regions.

The results are based on results from the Travel USA® annual survey of US travelers. Each quarter, a random cross-section of approximately 1 million panel members is sent an e-mail invitation to participate in the survey, or over 5 million annually.

For the 2011 travel year, this yielded: 207,014 trips for analysis nationally – 138,771 overnight trips and 68,243 day trips.

Research Methodology (cont'd)



- The Travel USA® program identified 5,790 survey respondents who visited Pennsylvania on an overnight trip and 4,530 on a day-trip in 2011.
- A follow-up survey was sent to a representative sample of these visitors to augment the information from *Travel USA®*, providing more in-depth information on visitor spending and visitor activity, as well as strategic data on trip characteristics, planning and booking, and visitor impressions of Pennsylvania's tourism product.
- There were 1,883 total responses for the overnight segment and 990 total responses for the day-trip segment from this return sample.
- Estimates of Pennsylvania's overnight and day-trip volume were based on a number of sources, including *Travel USA*[®], the customized return-to-sample research, and consultations with Tourism Economics.

Research Methodology (cont'd)



Estimates of Pennsylvania's overnight and day-trip travel volume are based on a number of sources including Travel USA®, the custom returnto-sample research discussed above, historic data from previous research conducted for the Pennsylvania Tourism Office, and consultations with Tourism Economics, the contractor responsible for Pennsylvania's annual economic impact of travel and tourism estimates.

Philadelphia & the Countryside Region



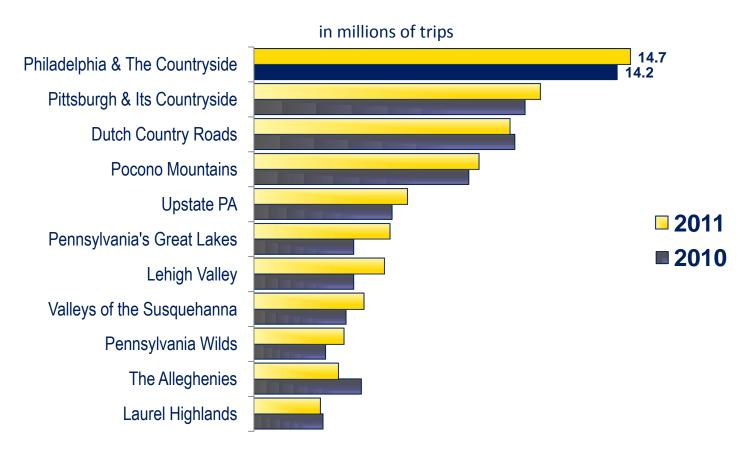




Philadelphia & The Countryside Visitor Volume

Regions Visited on Overnight Trips*

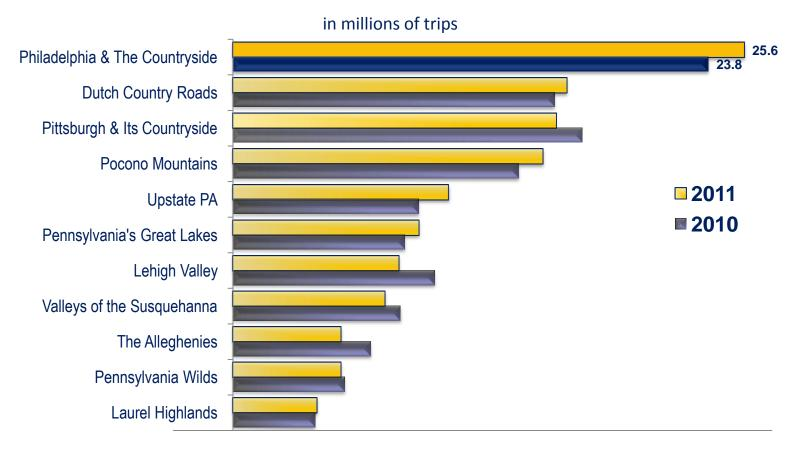




^{*}Spent time in region
Sum or regions will exceed State total as a number of travelers visited more than one region.

Regions Visited on Day Trips*





^{*}Spent time in region
Sum of regions will exceed State total as a number of travelers visited more than one region.



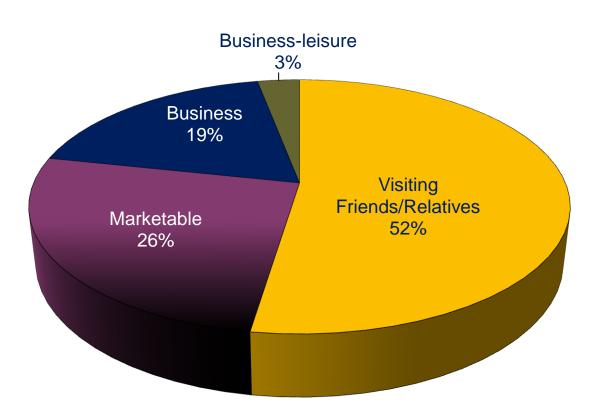
Philadelphia & The Countryside Main Reason for Trip

Main Reason for Overnight Trip



Base: Total Overnight Trips

The Philadelphia & The Countryside region had the highest proportion of overnight travelers visiting the region for business purposes in 2011.

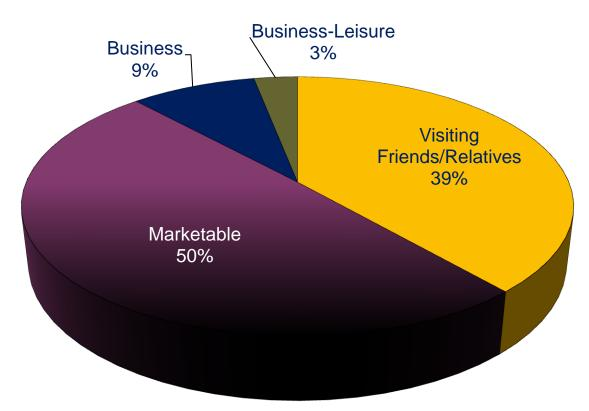


Main Reason for Day-Trip



Base: Total Day Trips

The Philadelphia & The Countryside region had the third highest proportion of day-travelers visiting the region to visit friends/relatives in 2011.



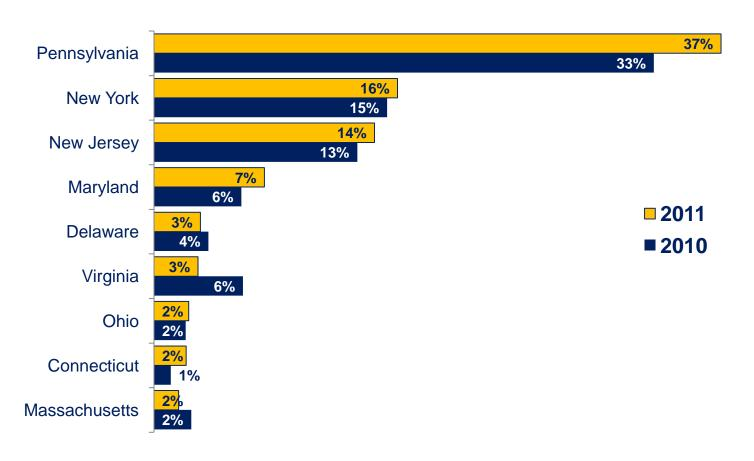


Philadelphia & The Countryside Main Origin Markets – Marketable Overnight Leisure Trips

Main Origin States for Marketable Overnight Leisure Trips



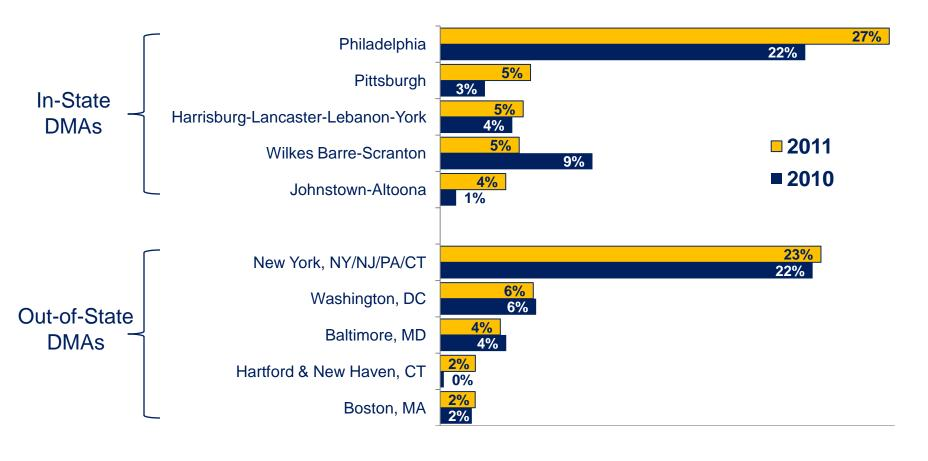
Base: Total Marketable Overnight Leisure Trips



Main Urban Markets for Marketable Overnight Leisure Trips



Base: Total Marketable Overnight Leisure Trips



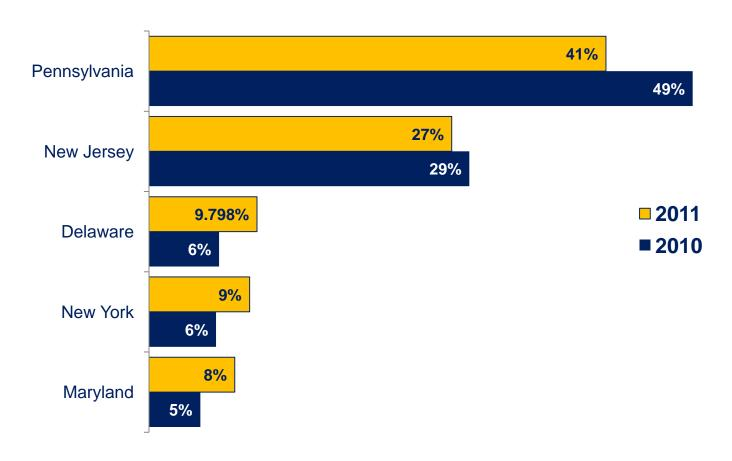


Philadelphia & The Countryside Main Origin Markets – Marketable Leisure Day-Trips

Main Origin States for Marketable Leisure Day-Trips

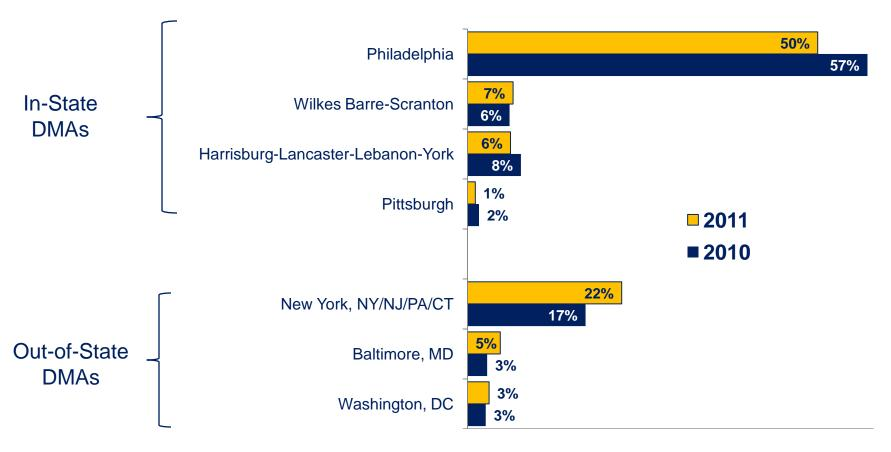


Base: Total Marketable Leisure Day-Trips



Main Urban Markets for Day-Trips





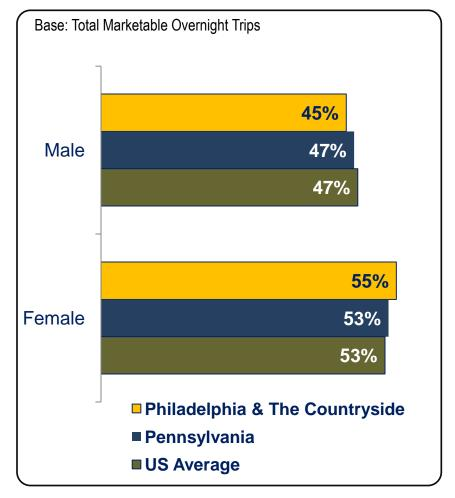


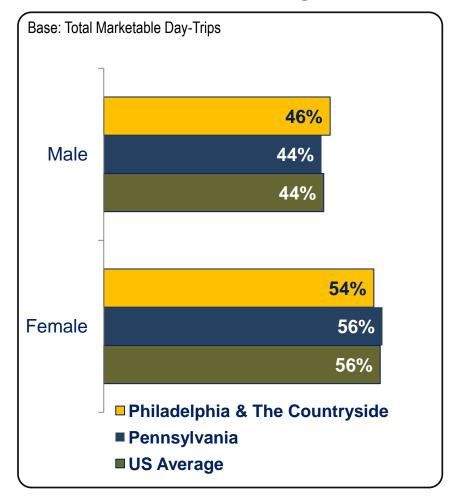
Philadelphia & The Countryside Traveler Profile

Gender



OVERNIGHT

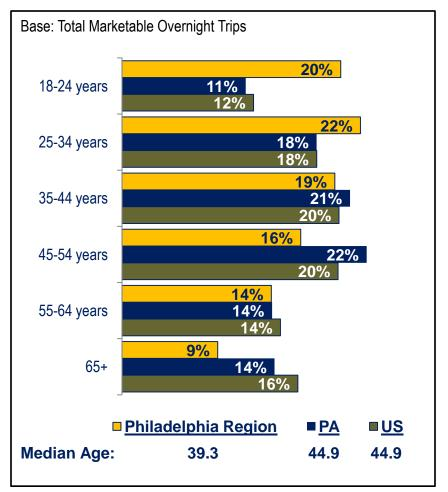


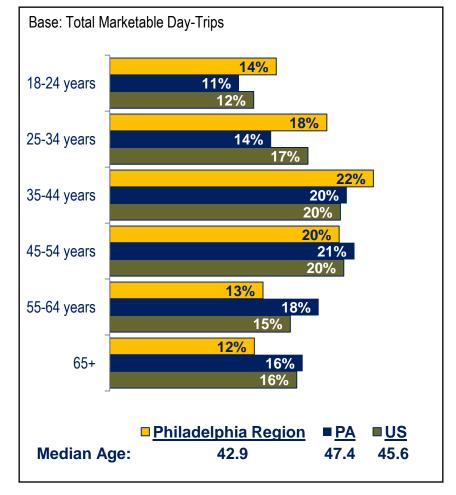


Age



OVERNIGHT

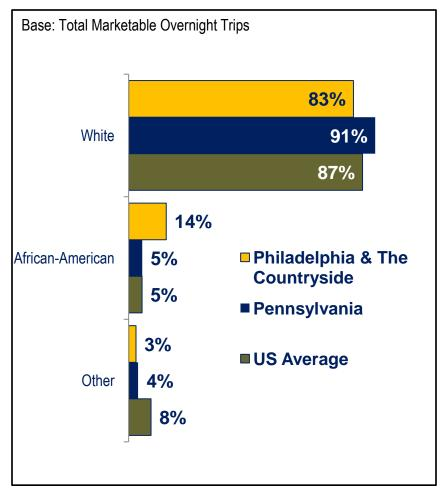


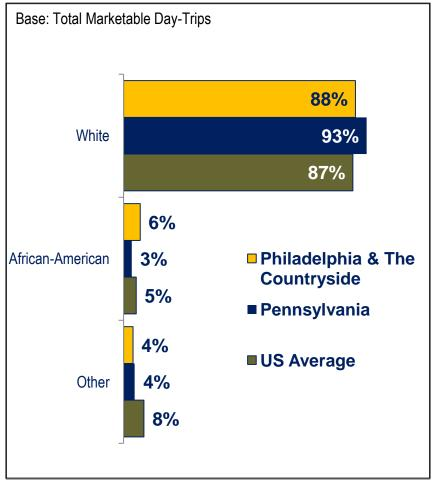


Race



OVERNIGHT

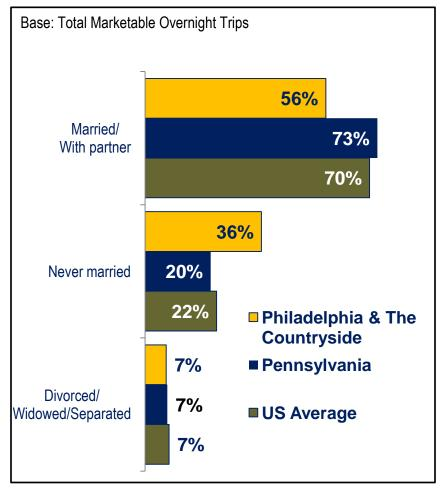


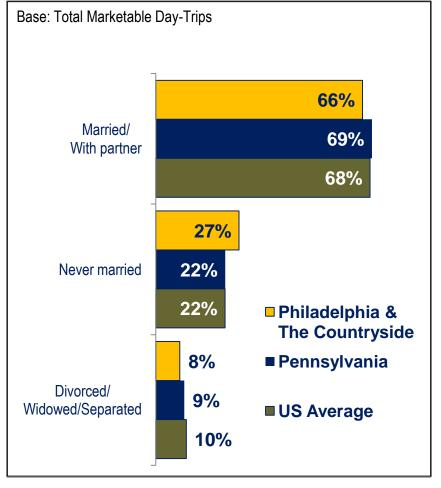


Marital Status



OVERNIGHT

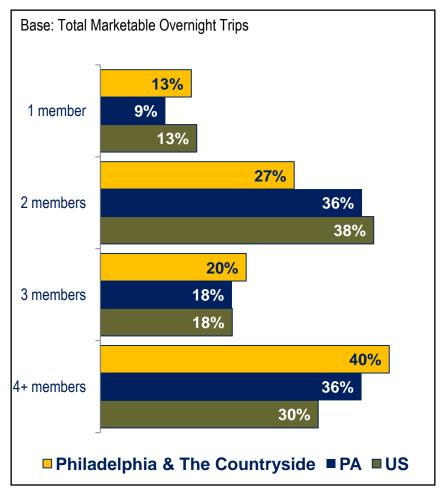


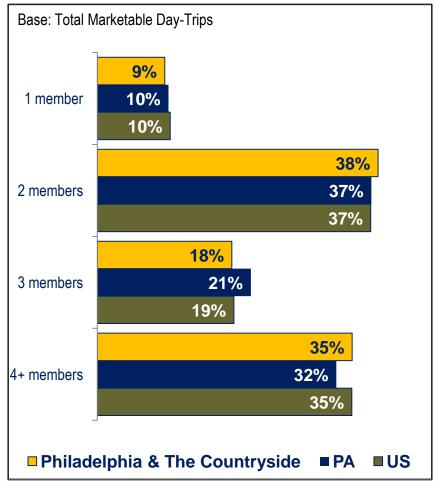


Household Size



OVERNIGHT

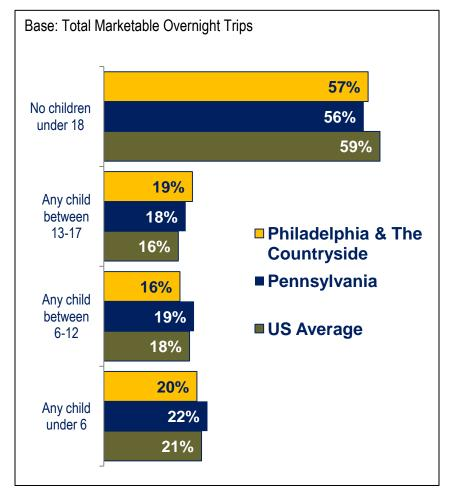


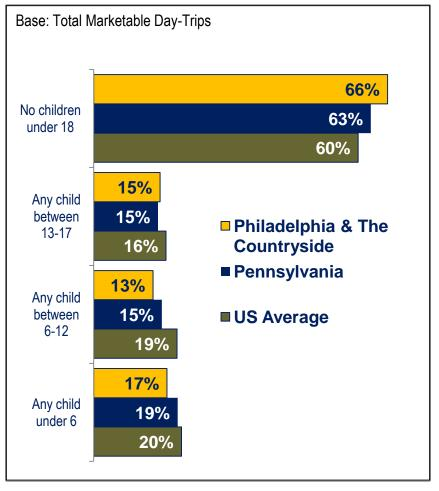


Children in Household



OVERNIGHT

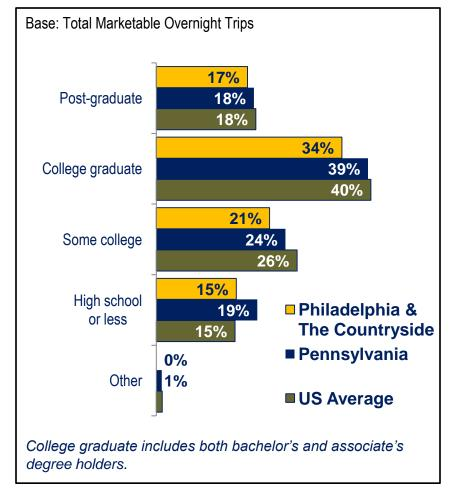


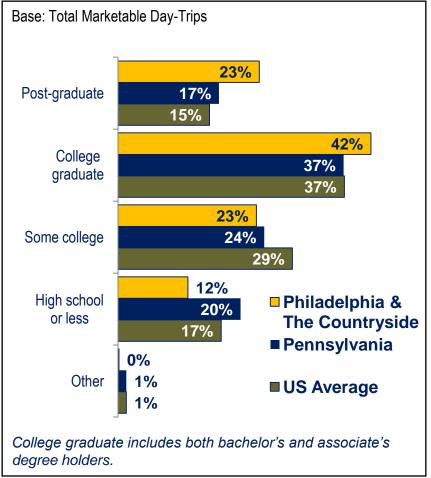


Education



OVERNIGHT



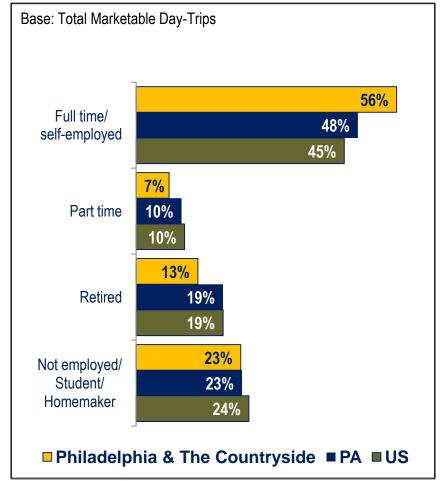


Employment



OVERNIGHT

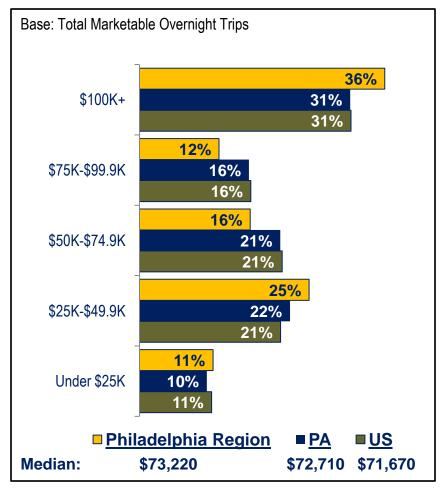
Base: Total Marketable Overnight Trips 46% Full time/ 52% self-employed 49% 14% Part time 11% 10% 11% Retired 17% 19% 28% Not employed/ Student/ 19% Homemaker 21% ■ Philadelphia & The Countryside ■ PA ■ US

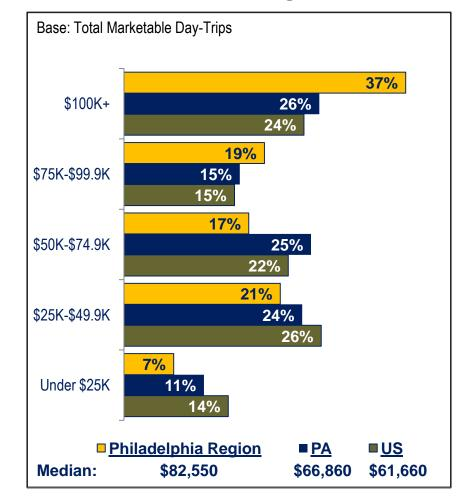


Income



OVERNIGHT







Philadelphia & The Countryside

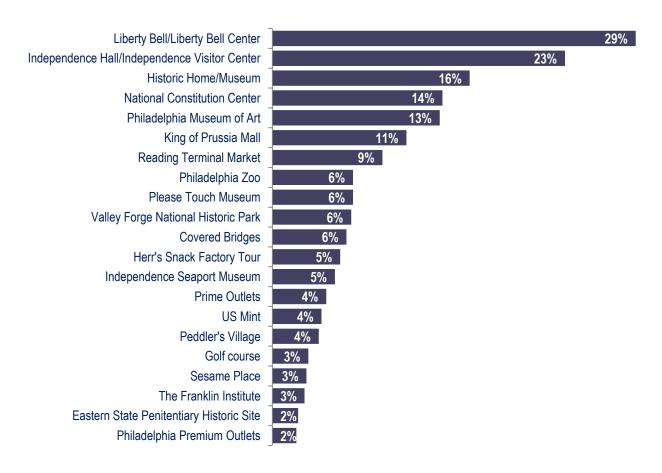
Attractions Visited

— Overnight Marketable Trips

Attractions/Events Visited Philadelphia & The Countryside Region



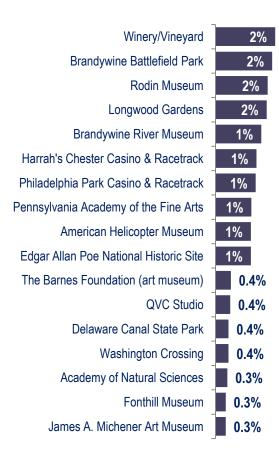
Base: Total Overnight Marketable Trips



Attractions/Events Visited Philadelphia & The Countryside Region



Base: Total Overnight Marketable Trips





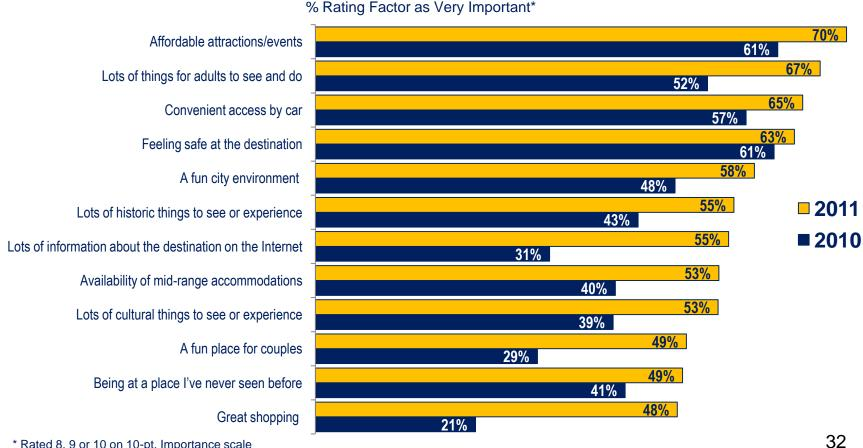
Philadelphia & The Countryside

Importance of Factors
In Choosing to Visit the Region

Importance of Factors In Choosing to Visit Philadelphia & The Countryside Region



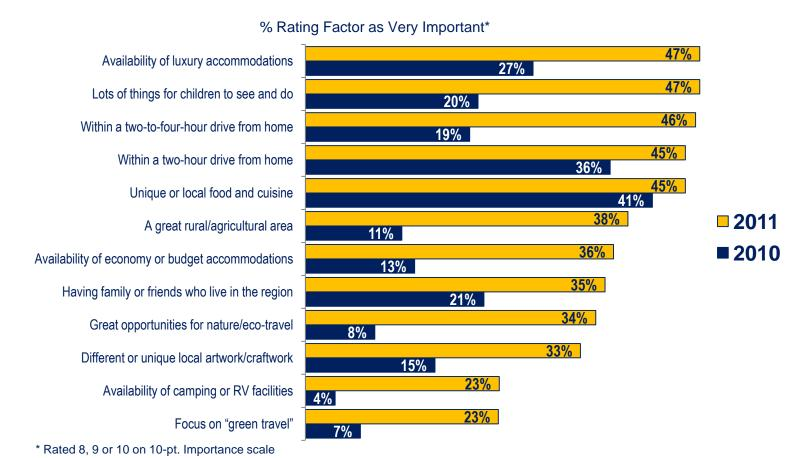
Base: Overnight Marketable Trips



Importance of Factors In Choosing to Visit Philadelphia & The Countryside (cont'd)



Base: Overnight Marketable Trips



³³